United Arab Emirates
Ministry of Education
Ajman Educational Zone
First Academy School



## **E – Safety School**

## **Monitoring & Reporting**

#### **Introduction**

What is E-Safety?

It refers to remaining secure online. It is vital to ensure that all our students are safeguarded from malicious digital content such as cyber bullying and inappropriate videos since they all have access to internet regardless of their age.

A guide to school notification procedures pertaining to digital safety:

To report complaints about digital safety and other violations that the student may be exposed to

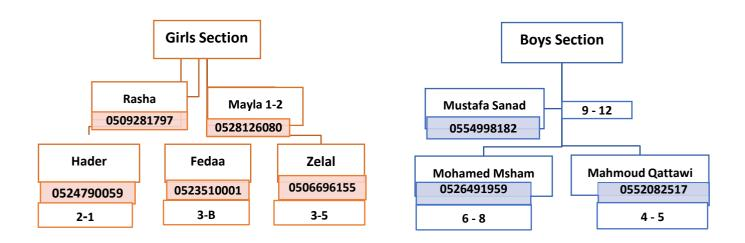
Child protection and wellbeing is a shared responsibility among all the school community

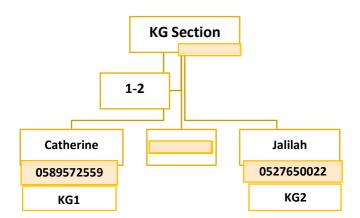
We thank you for helping us preserve our digital security, and please take the following steps if you encounter any violations on our learning platforms



# 1 -The violation has to immediately be reported supported with evidence, if It is found, as indicated below:

- Contact the student's respective section supervisor as follows:







رة اللمارات العربية المنحدة وزارة الرئبية و النسليم منطقة عجمان التليمية مدرسة الكاديوة اللويل

#### - Call the school's digital safety officer or email her as shown below:

	Mr.Hasan Kouni
0	0562145312
<b>M</b> Gmall	Hasan.kouni@firstacademy.org
	E-Safety Officer



### 2-Transfer the case to the Digital Support Department:



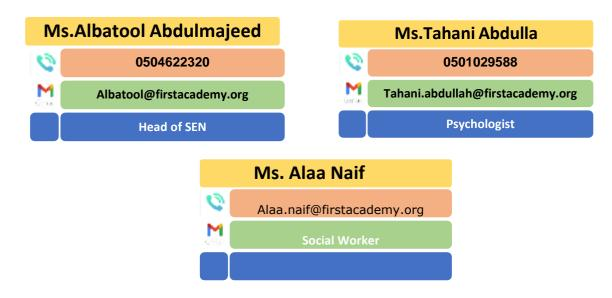






آالمارات العربية الماحدة
 وزارة الرببية و النسليم
 منطقة عجمان التعليمية
 مدرسة األكاديوة األويل

#### 3- Communicate with the Psychosocial Support Department if necessary:



#### 4-Communicate with the safety team on social media if necessary:



#### 5- Online Harmful behavior:

- Online Bullying
- Illegal Online Contact
- Online Sexual Harassment
- Self-Harm
- Privacy Violation
- Etc.



ة االمارات العربية الماحدة وزارة الرئبية و النسليم منطقة عجمان التلبيمية مدرسة األكادية األويل

#### 6-Rules and Procedures:

- Educate the students about the E-safety rules.
- Educate the students about the procedures to follow.
- Train the students, teachers and the parents on E-safety rules and procedures.
- Train the students, teachers and the parents Code of Conduct as per the Ministry of education Law.

#### 7- E – Safety Incident Procedures:

- Identify the problem
- Send the problem to the e-safety committee for investigation.
- Record the school's E-Safety incidents in Google Sheets with high level of confidentiality.
- Communicate with the students.
- Collect the evidence.
- Have a Zoom meeting to advise the students.
- Contact the parents.
- Issue a written warning letter and inform the parents in case the violation persists.
- In case a violation occurs 3 times, the school will automatically follow the ministry of education code of conduct rules.
- Follow up with the students.

#### Note:

All procedures should be as per the Ministry of Education.

Action will be taken according to the ministry of education rules and procedures. Any violation outside the educational institutions can be reported all day long at the Child Protection Unit Center:



Any information related to the reporting process is kept confidential in accordance with the school's internal regulations that are aligned with the general laws of the UAE Made Ry:

ridac byi			
Section Supervisors	ALL Section Supervisors		
Revised By H.O.S.S	Mr. Mustafa Sanad		
Revised By E-Safety Team	Mr. Hassan.k MS.Alaa Huseen		
Approval By Principal / VP	E – Safety School		